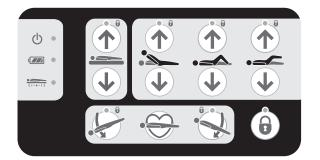
Citadel Plus



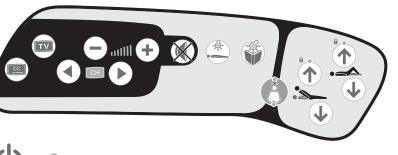


Patient Control Panel

Nurse Control Panel



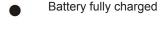






d 🖊 🖊





Battery charging

Battery discharged



Anti-Entrapment System (AES) Indicator - When illuminated, AÉS system has been activated and obstruction needs to be removed before the frame will lower.



Mattress Platform Height - Raise or lower the mattress platform.



Backrest Angle - Raise or lower the backrest.



Lower head end (Trendelenburg position)

section.

section.



Lower foot end (Reverse Trendelenburg position)



CPR Position - Flattens the mattress platform and lowers the bed height

Thigh Section - Raise or lower the thigh

Calf Section - Raise or lower the calf



Function Lockout - Press the button, then press selected Attendant Control Panel button(s) to lock or unlock function. Yellow light = locked.



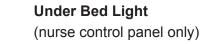


Auto-Chair

(nurse control panel only) - Press and hold for chair position.



Auto-Chair Down (nurse control panel only) - Press and hold to return to flat level position.





Nurse Call

(available on selected models) - Press to request assistance.



Reading lamp

(available on selected models)- Press to turn on light.



Reading lamp on/off (available on selected models)

Weigh Scale Control Panel





Zero - Press to reset weighing system when bed is first set up and before a new patient is placed on the bed.



Auto Compensation - Press when adding or removing items from the bed without affecting the indicated patient weight.



Weigh - Press to display weight.



Select Units - Press to select weighing unit.



VariZone Mute Button - Press to mute exit alarm for three minutes.



Sound on/off (mute) (available on selected models)

Volume down (available on selected models)



Volume up (available on selected models)

- **Channel down** (available on selected models)
 - Channel up
- (\mathbf{b})



Television on/off

(available on selected models)



(available on selected models) Closed caption on/off





Patient movement detection threshold -An indicator shows the selected sensitivity of patient movement.

0 0.5 1



In Bed - Press to reactivate or activate patient movement detection and increase sensitivity.



Egress - Press to reactivate or activate patient movement detection and decrease sensitivity.



ArjoHuntleigh AB Hans Michelsensgatan 10 211 20 Malmö, Sweden www.arjo.com

